Wireshark ohne Netzwerk

Augsburger Linux-Infotag 22. März 2014

Martin Kaiser

What?

- Wireshark is the standard tool for capturing and analyzing TCP/IP network traffic
 - supports many protocols
 - runs on different platforms
 - allows for fine-grained filtering
- this is useful for all kinds of captured data not only when it comes from a TCP/IP network

Overview

- getting external data into Wireshark
- useful Wireshark features
- possible approaches
- examples
- adding a new protocol

About me

- writing embedded software for Digital TVs
- involved in creating the CI+ Pay-TV standard
- Wireshark Core Developer
- http://www.kaiser.cx

Getting external data into Wireshark

- existing data logger, driver software
- output data
 - bytes in a text file
 - some proprietary format
- how can I read and analyze such data with Wireshark?
 - offline
 - or ideally in real time

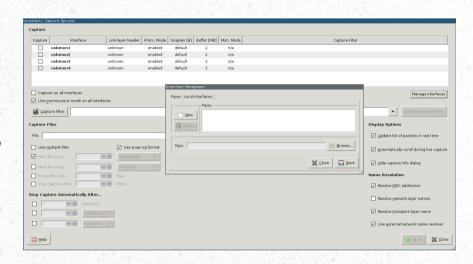


Wireshark

- monitoring of communication
- everything is packet-based
- only passive monitoring
 - no replay, no data injection, etc.

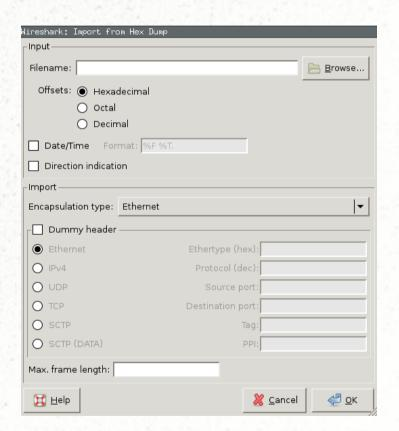
GUI: Interface list

- interface list
 - select
 multiple interfaces
 for capturing
 - refresh the interface list
- named pipes
 - GUI dialogue to add a pipe to the interface list
 - not permanent
 - similar to wireshark -i <name>

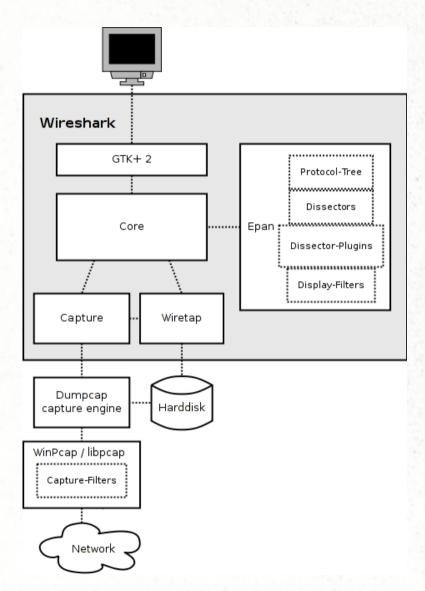


GUI: Import from hex dump

- File / Import from Hex Dump...
 - input file contains raw bytes and offsets
 - select aData Link Type(DLT)
- similar to the command line tool text2pcap



Architecture of Wireshark



- libpcap, winpcap
- dumpcap
- Wireshark
 - communication with dumpcap via pipe
 - wiretap
 - GUI: GTK, Qt, command line
 - display filter engine
 - dissectors
 - ASN.1 engine
 - plugin interface
 - lua, python interfaces

Protocols

- approx. 1100 protocols in Wireshark 1.10
 - networking, USB, mobile phone, digital tv, building automation, ...
- frame is always the "lowest layer" protocol
- link between protocols
 - DLT == Data Link Type
 - www.tcpdump.org/linktypes.html
 - TCP, UDP port, ...
 - basically, any filterable expression can be used as a selector for the upper layer protocol
 - to go from protocol A to protocol B, the code for A must support selection of upper-layer protocols
- protocol preferences

File formats

- PCAP format
 - one global header
 - DLT
 - snaplen, ...
 - one record per captured packet
 - trimmed to snaplen
- PCAPng
 - multiple interfaces
 - packet comment, capture comment, ...

Possible approaches

- encapsulate your data into network packets
- add support for your logger's file format
- convert your output data into PCAP(ng)
 - offline
 - in real-time
- add an interface for your logger to the interface list

Encapsulate data into network packets

- encapsulate your data e.g. into UDP packets to localhost:6000
- major disadvantage: dummy ethernet, IP, UDP layers
- capture/display filter to ignore other packets
- discard incoming packets on localhost:6000
 - socat -u UDP-RECV:6000 /dev/null

Add support for your file format

- read-only support is easy
- detect your file type
- read a packet
 - sequential read
 - random access

Convert to PCAP - text2pcap

```
$ cat data.txt
0 0a 0b 0c
3 01 02 03
```

0 a0 a1

```
$ text2pcap -I 50 data.txt data.pcap (-I <data link type>)
Input from: data.txt
Output to: data.pcap
Output format: PCAP
Wrote packet of 6 bytes.
Wrote packet of 2 bytes.
Read 2 potential packets, wrote 2 packets (64 bytes).
```

Convert to PCAP - in real time

- modify your data logger's software to output PCAP
 - libpcap API (ANSI C)
 - bindings for perl, python, ...
- send PCAP output to a named pipe
 - named pipe supports only PCAP (not PCAPng)
 - pipe read blocks until the PCAP header was read
- start / stop capture
 - both in Wireshark and in the data logger software
 - they're not synchronised

Extcap

- new interface in Wireshark's interface list
 - provided by a separate executable (so-called *extcap*)
- Wireshark calls your extcap for
 - interface detection
 - interface configuration
 - start / stop capturing
- extcap drives the data logger, sends captured data to a named pipe
- will be available in the next major release

Example: capturing USB data

- works only if supported by OS / libpcap
- Linux
 - modprobe usbmon
 - make /dev/usbmon* readable for the wireshark user
- Windows: USBPcap
 - http://desowin.org/usbpcap/

Example: HDCP

- HDCP uses an I²C bus on two pins of an HDMI cable
- logging hardware writes a text file
- DLT for I²C
 - www.tcpdump.org/linktypes.html
 - needs a protocol-specific header
- use text2pcap for converting to a PCAP file

Example: Digital TV

- MPEG2 Transport Stream (TS)
 - contains multiple TV programs
 - a sequence of 188 byte packets
 - packet header includes a packet identifier (PID)
 - all packets with the same PID are one Elementary Stream (ES)
 - an ES may contain audio, video or one of several tables with additional infos

Example: Digital TV (II)

- read-only support for MPEG2 TS files (which contain only the raw TS packets)
- TS header, audio, video, tables are implemented as protocols
 - protocol selection based on PID

Extcap demo

A protocol dissector

- where do I attach it to?
 - DLT, TCP/UDP port, USB class, ...
- the dissector is called for each matching packet
 - parameters: tvbuff, pinfo, tree
- dissect your data
- generate tree entries, subtrees
- populate the columns
- create filterable items

Thank you for your attention.

